

Spelling Names by Singing Old Songs with New Words

MINI BOOKS







TABLE OF CONTENTS

PAGE#	MINI BOOK
3	Directions for Printing and Folding Mini Books
4	Are You Sleeping?
5	A-Tisket A-Tasket
6	Baa, Baa Black Sheep
7	Hey Diddle, Diddle
8	I'm a Little Teapot
9	Jack and Jill
10	London Bridge
11	Mary Had a Little Lamb
12	Oh, Where, Oh Where Has My Little Dog Gone?
13	Pop Goes the Weasel
14	Rock-A-Bye Baby
15	Row, Row, Row Your Boat
16	See-Saw Margery Daw
17	Shoo Fly
18	Sing a Song of Sixpence
19	The Ants Go Marching
20	The Itsy Bitsy Spider
21	The Muffin Man
22	The Mulberry Bush
23	The Wheels on the Bus
24	This Old Man
25	Three Blind Mice
26	Twinkle, Twinkle, Little Star
27	Yankee Doodle







DIRECTIONS FOR PRINTING AND FOLDING MINI BOOKS

- 1. Print out the page for one of the rhymes. Find the word "Name" above the title of the rhyme.
- 2. Turn the page so that the picture with the word "Name" is the bottom right-hand picture on the page. This will be the cover of the book.
- 3. Flip the page over. Now the picture with the word "Name" should be face down in the bottom left-hand corner image.
- 4. With images face down, fold down the top of the page to the bottom of the page.
- 5. You should be looking at the inside of the book, not the picture with the word "Name." Now fold from left to right.
- 6. You should see the picture with the word "Name" which is the cover of the book.
- 7. Write the child's name on the line next to the word "Name." Start with a capital letter and use lowercase letters for the rest of the name. This will help the child learn to recognize their name in print.
- 8. Have fun reading the book to the child over and over!




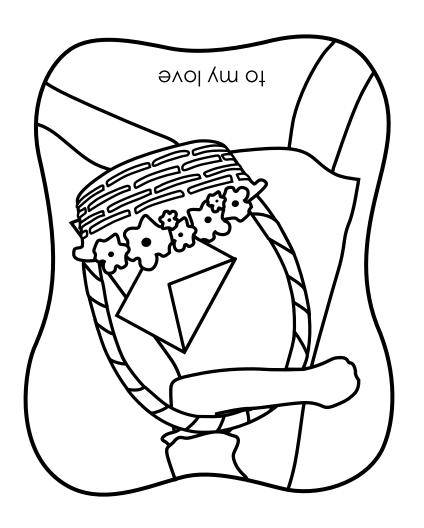


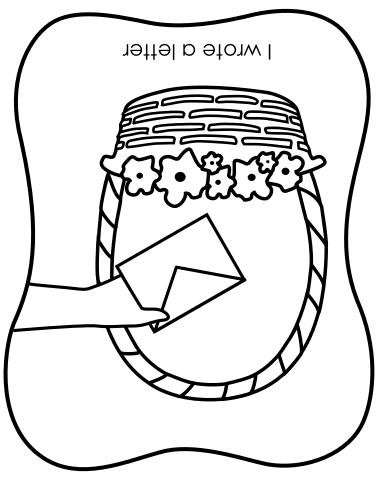



























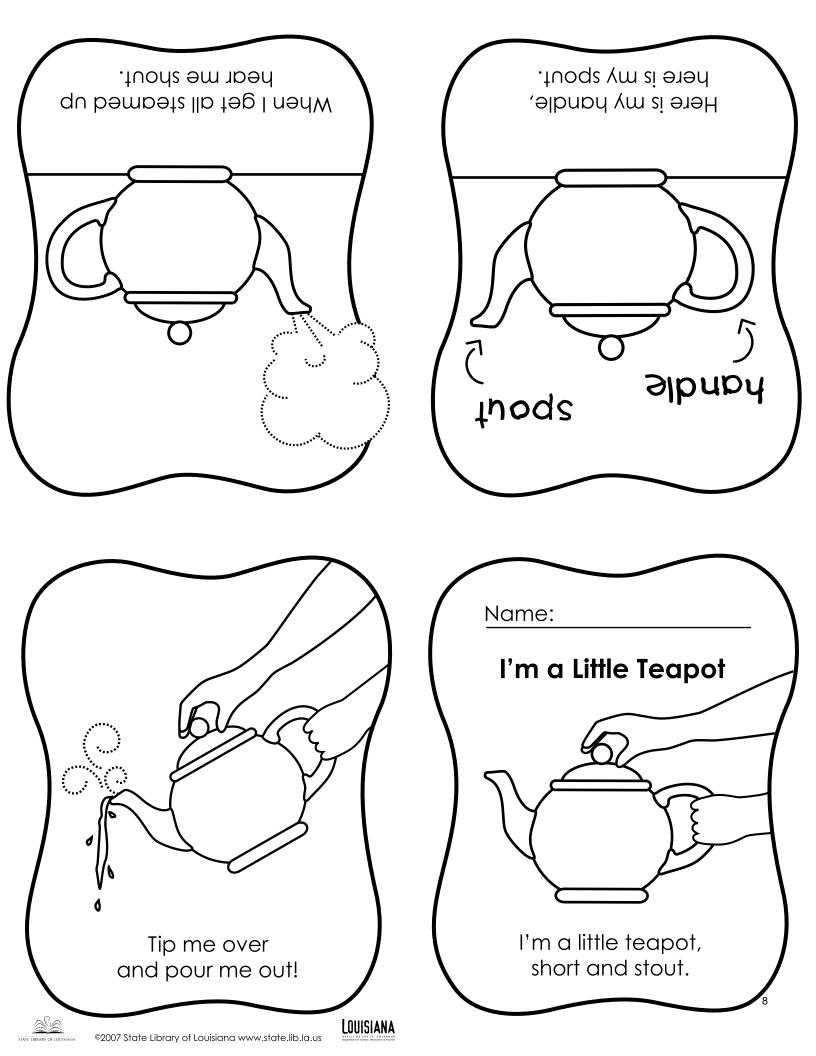


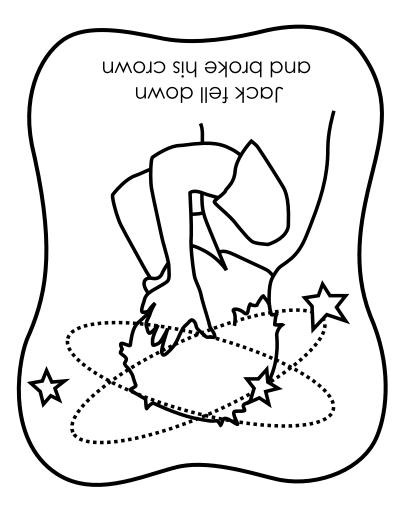


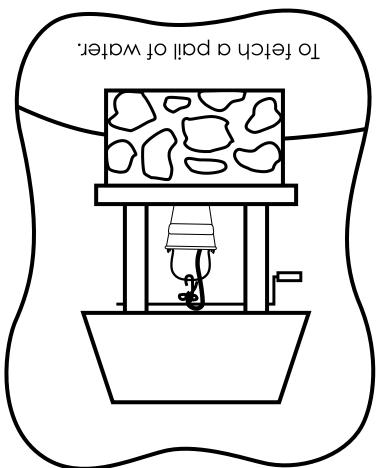







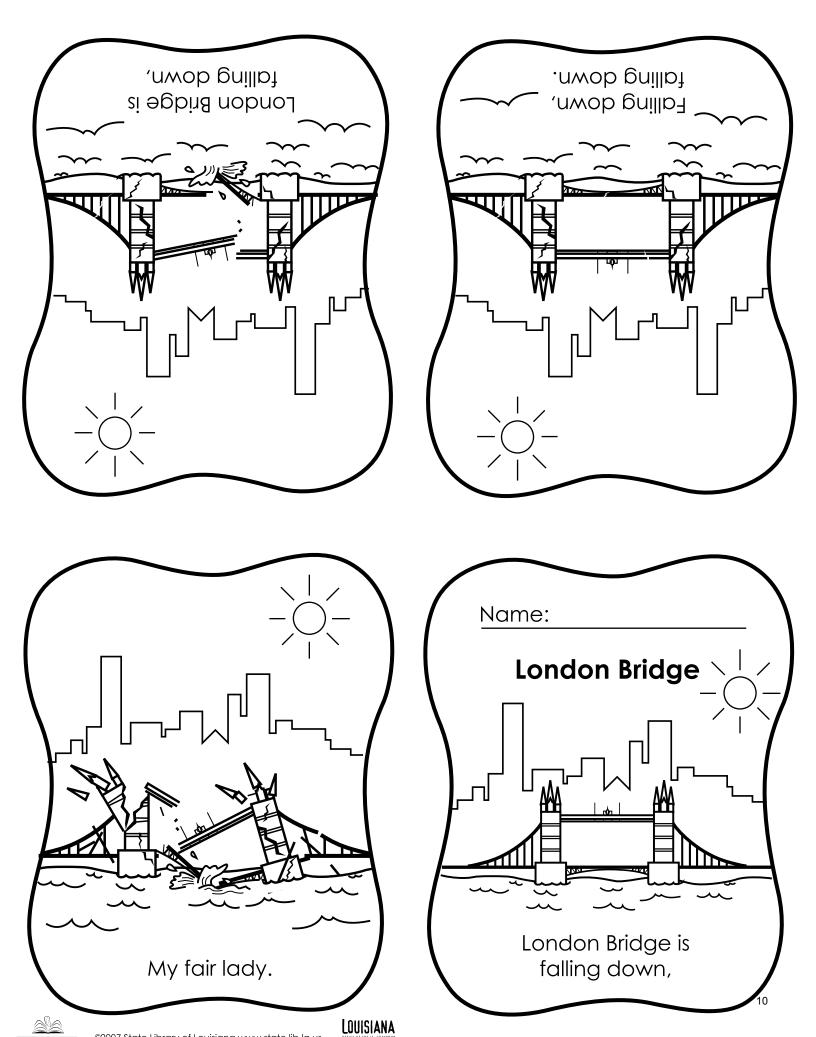



















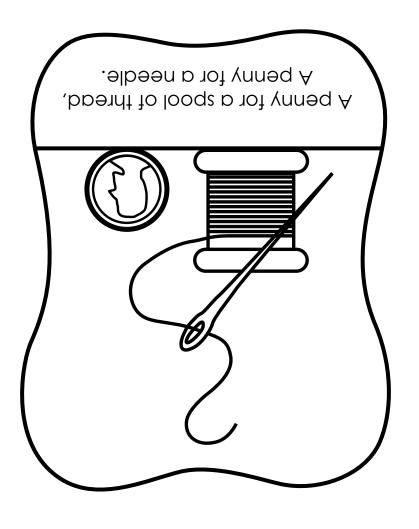














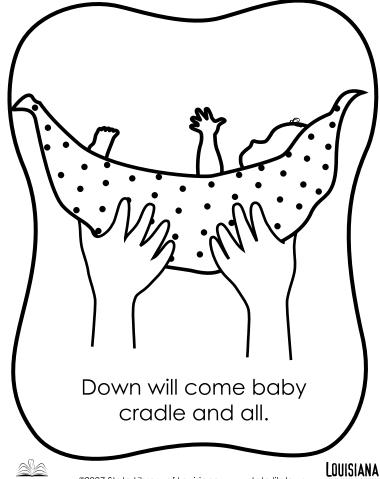








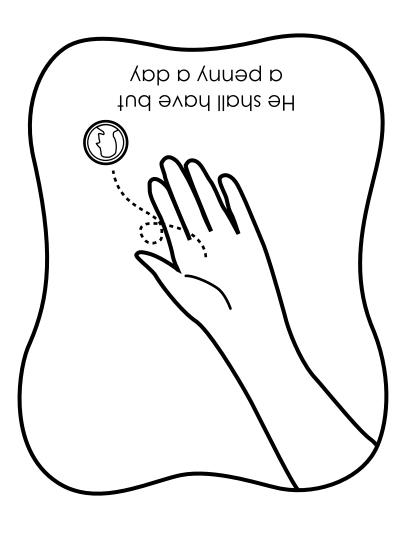




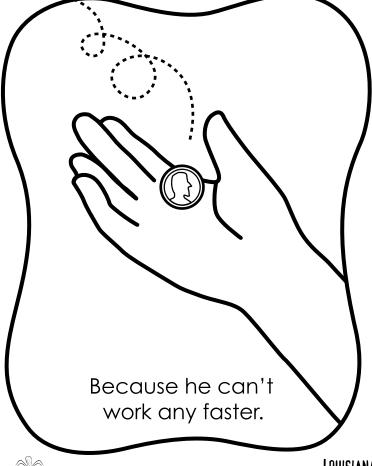







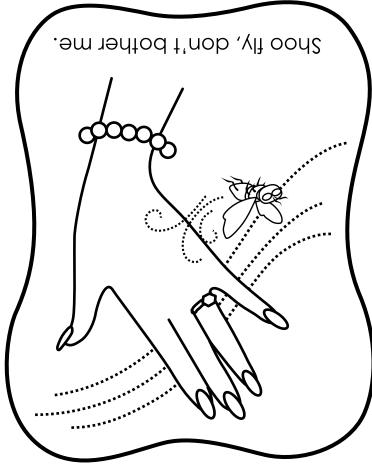
































Name:
The Ants Go Marching

The ants go marching one by one, hurrah, hurrah. The ants go marching one by one, hurrah, hurrah.

